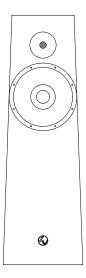
SOUL SUPERFLY Mk.I

[Rev-A]



Specific to the first Soul (Mk.I) and Soul Superfly (Mk.I) they were built on the same cabinet platform and look the same. Both feature all the machined aluminum bits on the drivers, trim rings and binding post plates, the only difference cosmetically is the Superfly engraving on the machined aluminum binding post plate on the back.



SOUL & SOUL SUPERFLY Mk.I SPECIFICATIONS

NOVEMBER 2010

Description High efficiency, high output, floor standing loudspeaker. Soul Mk.I and Soul Superfly features our

full-range high output Zu10HO-16 driver, ZuRG driver/box/room acoustic loading technology, no crossover or filters on full-range driver, complimented by a phenolic-composite dome, time-aligned

machined from 6061 billet lensed tweeter.

Version Mark-1
Production May 2010 -

Dimensions H x W x D 38" tall, 12–9/64" square base, 9–31/64" square top [96.5 x 30.83 x 24.09cm]

Footprint 12–9/64" square [30.83 cm²]

Weight 53 pounds (24 kg)

Packaged one per shipping box, 60 pounds [27 kg]

Driver Complement Zu10HO-16, 10-1/3" high-output full-range driver covering 30 – 12,000+ Hz

ZuAPT-L2 tweeter assembly

Component Tolerance driver >1% pair matching, 0.1% on all other electrical components

Recommended Connector 1/4" fork spade [6.3 mm]

Accepted Connectors also accepts oversized forked spades, 1/4" and oversized 5/16" (8 mm) ring lugs, bare wire, pins, &

banana plugs in a pinch. Banana plugs are clamped between block and lugs and are not socketed

Efficiency 101 dB-SPL @ 1 watt, 1 meter **Impedance** 16 ohm, nominal full bandwidth

Average Room / Moderate Volume 2 – 4 watt

Large Room / Loud 8 – 20 watt
Large Room / Concert Level 20 – 80 watt
Max Music Input Power 300 watt

Bandwidth 35 – 20,000+ **Group Delay** < 5 ms **Dynamic Range** 120 dB

Horizontal Acoustic Center 30" [76 cm] with 2° rising splay

Horizontal Listening Window 45° Vertical Listening Window 45°

Full-range Driver Network none

Tweeter Network high-pass first order Bessel based @ 18 k mathematical and 20 kHz electrical

Internal Cabling Zu B3 lbis half mass silver alloy

Cabinet Comp-60 + V81 V1 binder + polyester + QuietCoat + Alexit finish or real wood veneer

Spike / Feet Insert Thread 3/8–16 TPI (9/16" hex nut, 14 mm wrench can be used but is tight)

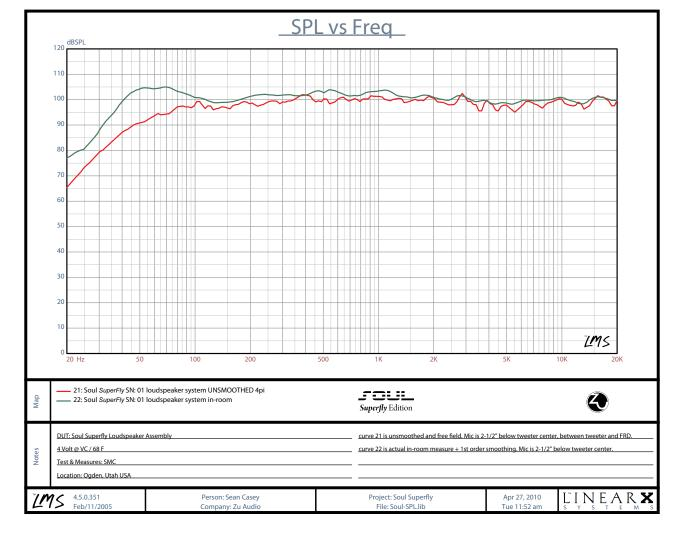
Included With Loudspeaker hard surface stainless ball end footers installed with stainless 9/16" jam nuts

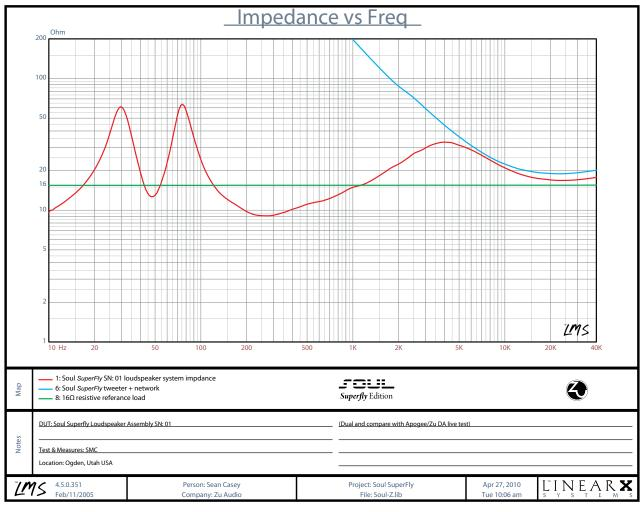
also included are carpet spikes and owners manual

Manufacturers Country Of Origin U.S.A. all parts and labor excluding a few sub assemblies or fasteners

Life Expectancy 100 years; cabinet, and drivers, including the Zu10HO-16; even in direct sunlight

Warranty & Service 5 years limited, does not cover misuse or abuse. Soul is designed to be field serviceable









ZU AUDIOOgden Commercial Industrial Park
3350 S. 1500 W.
OGDEN, UTAH — U.S.A.

[DESIGNED AND MADE BY US]